



Public Health Policies in Europe: Implications for equity

P.D. Dr. med. Wilm Quentin

Department of Health Care Management
Berlin University of Technology/
(WHO Collaborating Centre for Health Systems Research and Management)
European Observatory on Health Systems and Policies







on Health Systems and Policies

Sea





































European Observatory on **Health Systems and** Policies

News

Events

Publications

Video gallery

Health Systems and Policy Monitor (HSPM)

Health and financial crisis monitor (HFCM)

Observatory e-Bulletin

Activities

About us



European Observatory on Health Systems and Policies

The Observatory supports and promotes evidence-based health policy-making through comprehensive and rigorous analysis of the dynamics of health care systems in Europe.

Read more

Top story



News

Health Foundation partners with European Observatory on Health Systems and Policies

12-06-2019

Press release - Government of Spain joins the Observatory partnership

01-03-2019

Applications now open for the European Observatory Venice Summer School 2019

27-02-2019

More news

Events

Observatory Venice Summer School 2019

21-27 July 2019, Venice, Italy

More events

Latest publications

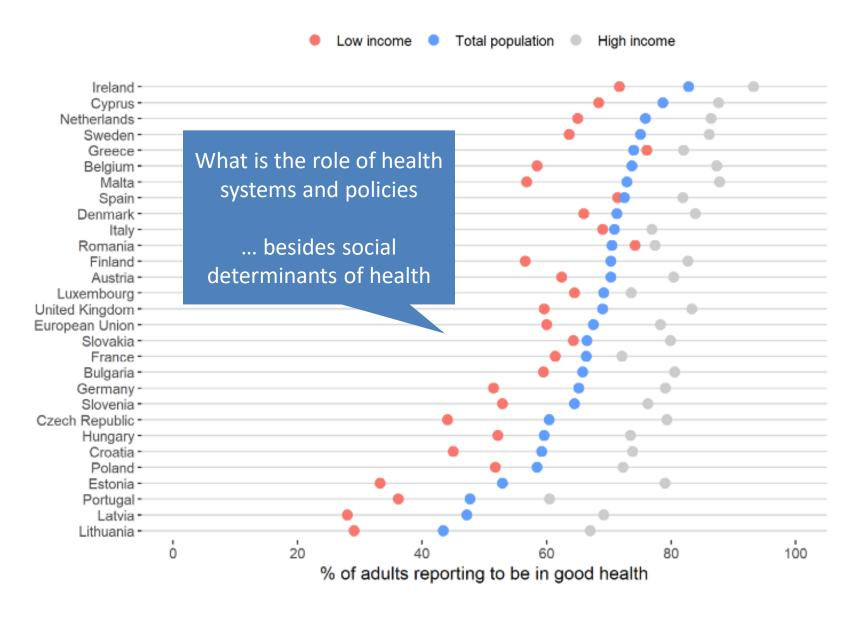


Poland HiT (2019) 11-06-2019

Addressing Obesity in Europe - 2019 Eurohealth 25(1) 25-04-2019

Disparities in Self-Reported Health by Income





Observatory's approach to country-monitoring



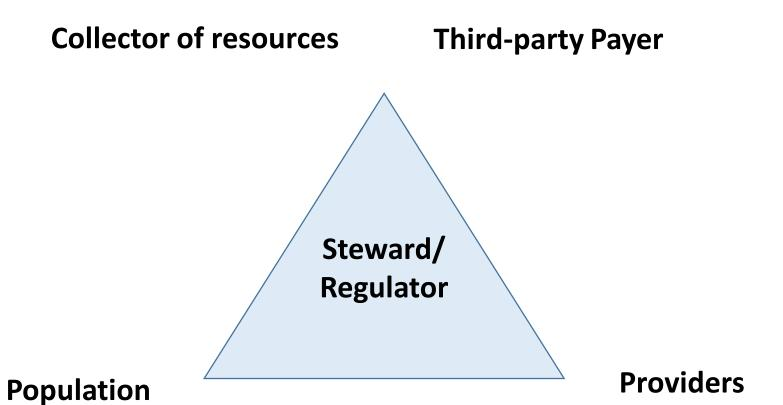


= Health Systems in Transition (HiT)

- Describe and analyze a country's health system and key reform initiatives
- Based on a common set of questions and follow the same structure, enabling easy cross-country comparisons
- Seek to provide relevant information to support policy-makers and analysts in the development of health systems in Europe and beyond

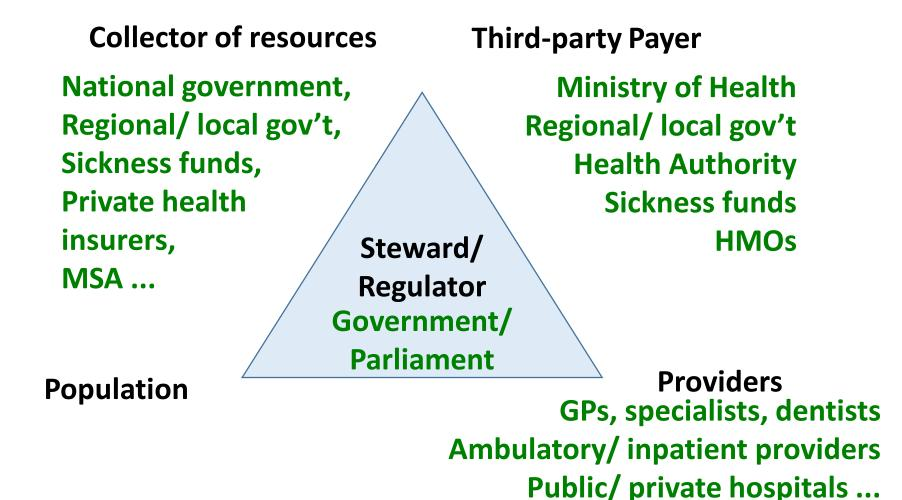
The health system triangle





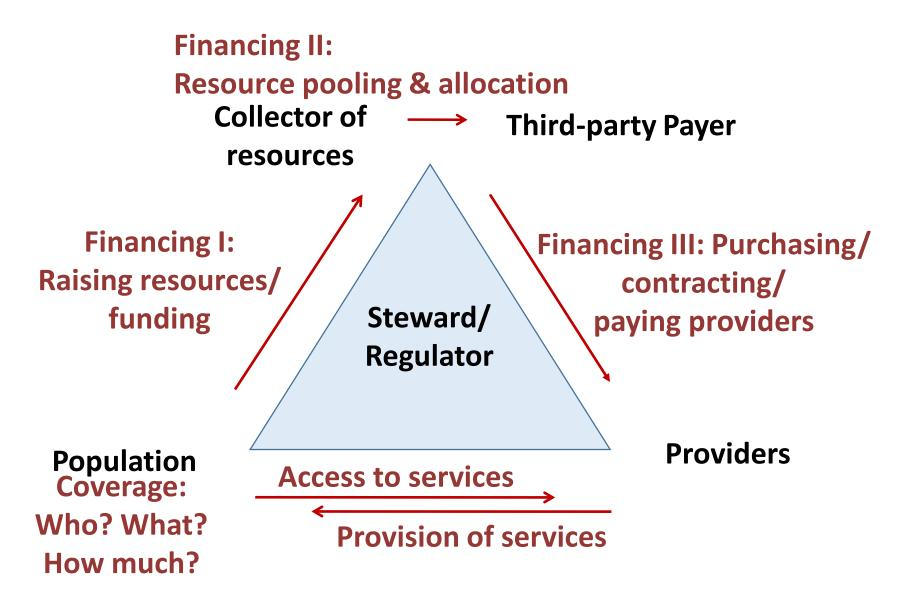
Possible actors





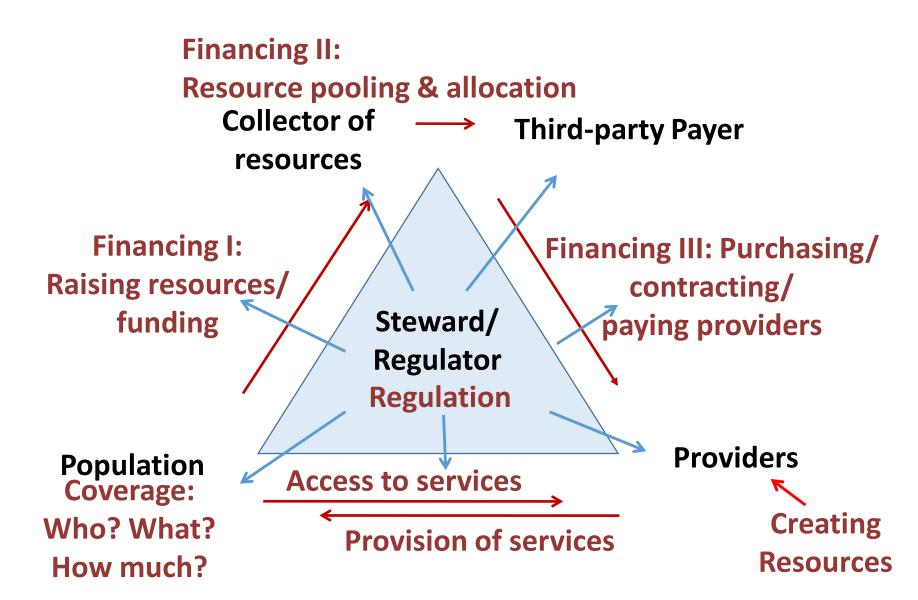
Health system functions





Functions

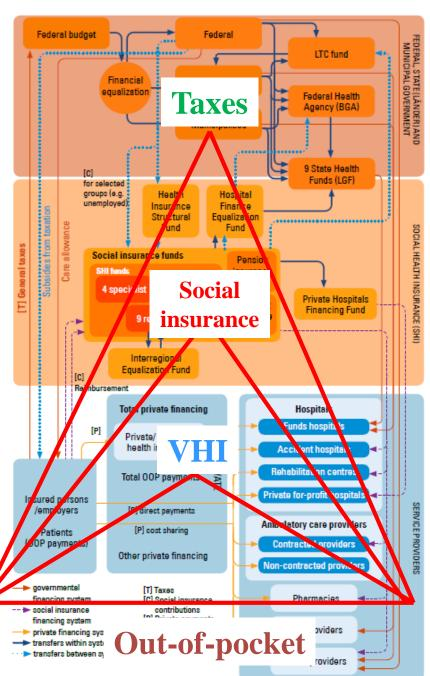








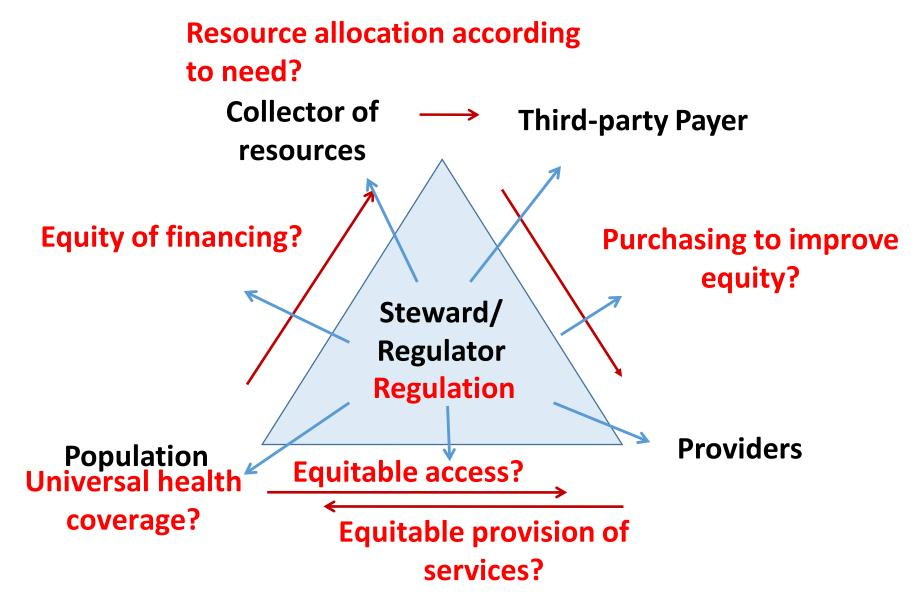
Raising resources



Purchasing and payment

Equity in health systems





SDG 3.8: Achieve universal health coverage (UHC) in the control of the coverage (UHC) in the coverage (UHC) in

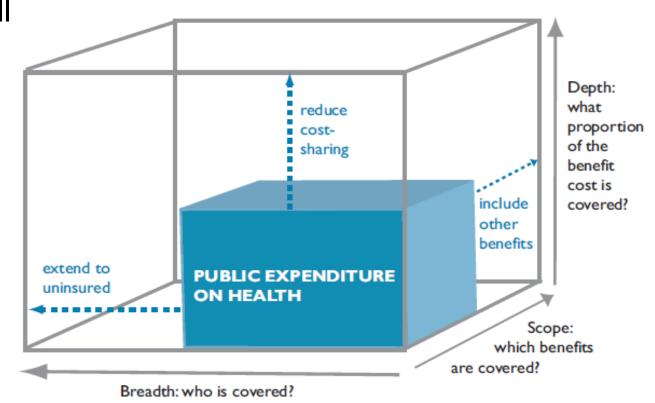




Achieve UHC, including financial risk protection, access to quality essential health-care services and access to [...] essential medicinces and vaccines for all

Sustainable Development Goals

WHO based on R. Busse

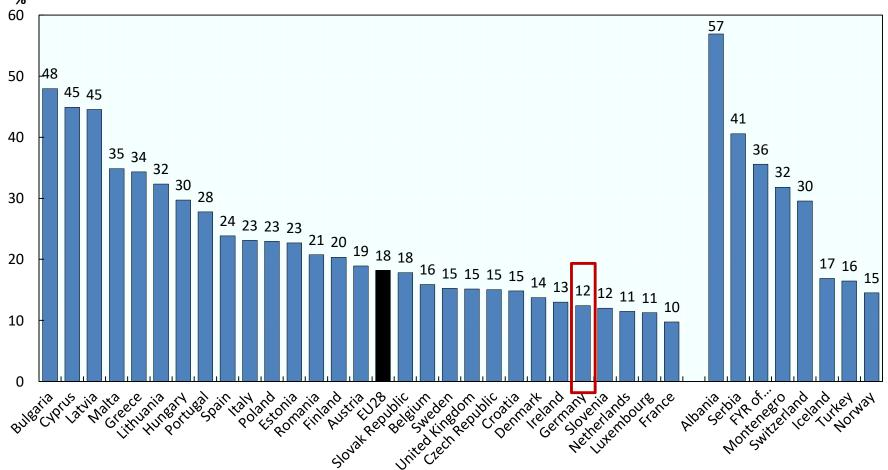


Out-of-pocket (OOP) payments indicate gaps in coverage (and lack of financial protection)





Share of total health spending financed by out-of-pocket payments, 2016 (or latest year)



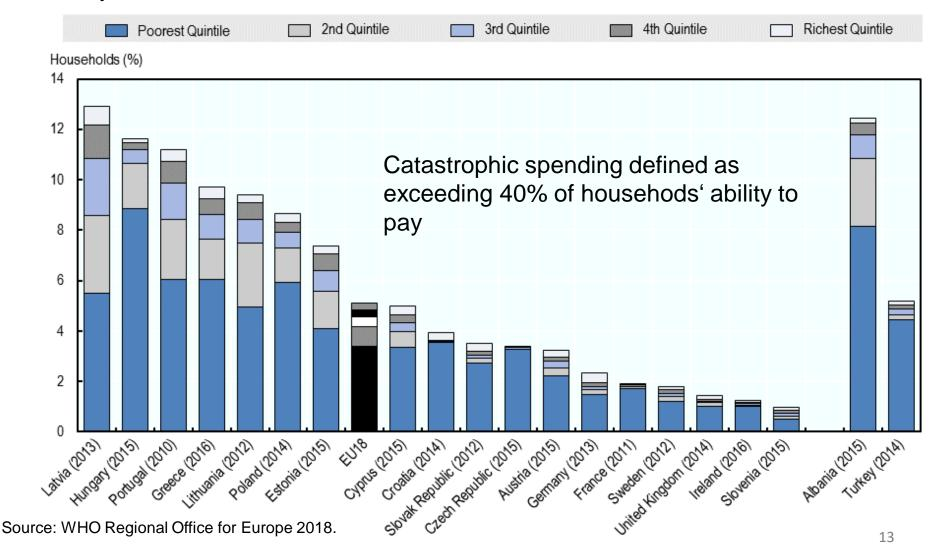
Source: OECD Health Statistics 2018.

OOP payments are catastrophic for lower income households





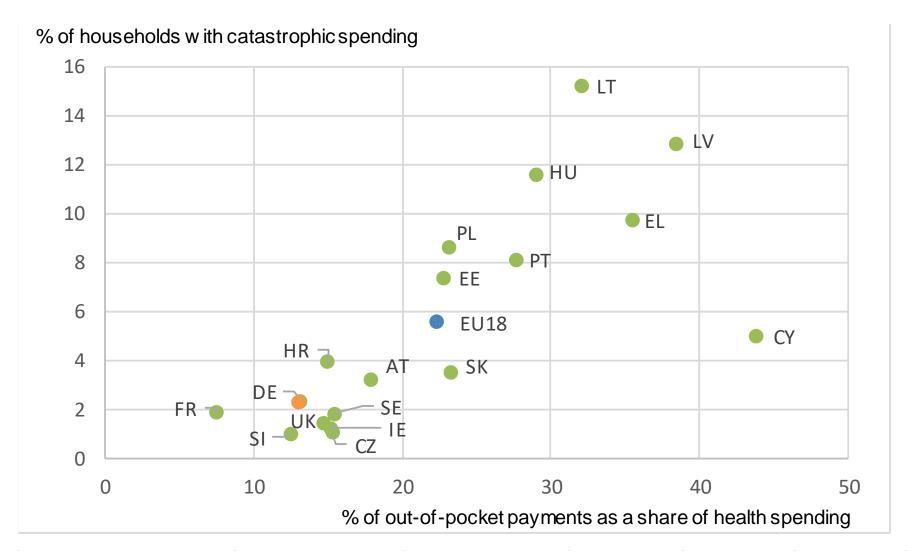
Share of households with catastrophic spending on health by consumption quintile, latest year available



Countries with higher OOPs have more catastrophic expenditures







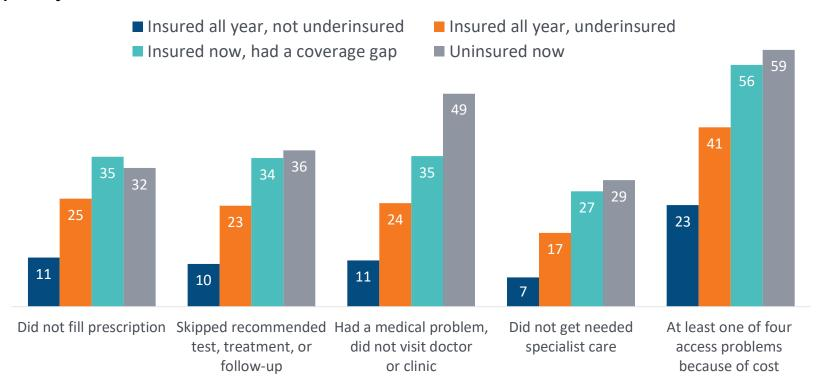
Based on US data: Inadequate coverage is associated with more cost-related access problems







Percent of adults ages 19–64 who had any of four access problems in past year because of cost*

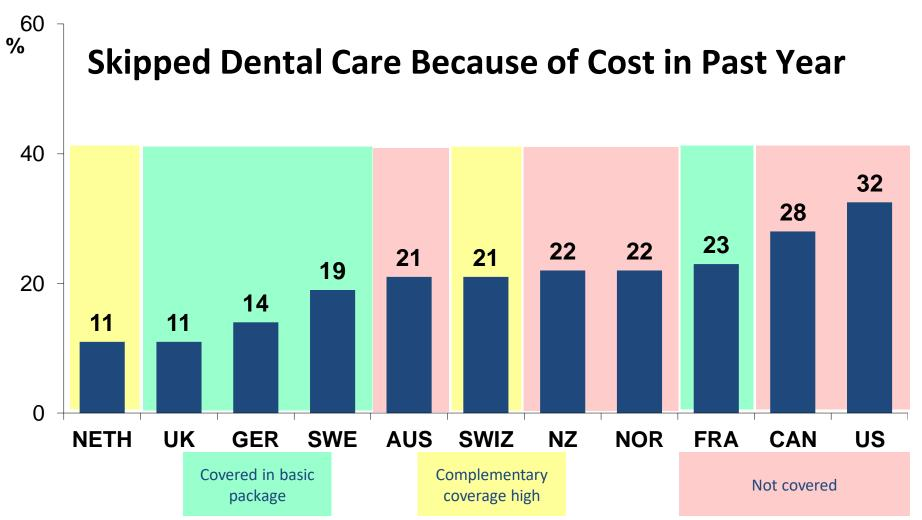


Data: Commonwealth Fund Biennial Health Insurance Survey (2018).









Own elaboration based on data from 2016 Commonwealth Fund International Health Policy Survey in Eleven Countries.

27 November 2017 16

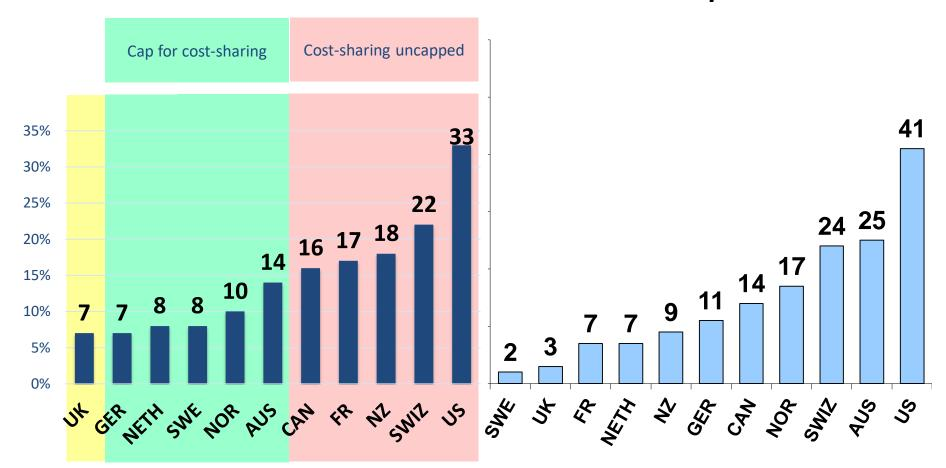
User charges: size and protection mechanisms are important





Experienced cost-related access problem*

Spent US\$1,000 or more out-of-pocket

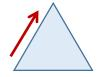


^{*} Had a medical problem but did not visit doctor; skipped medical test or treatment recommended by doctor; or did not fill prescription or skipped doses

because of cost source. modified from 2016 Commonwealth Fund International Health Policy Survey in Eleven Countries.

Source: 2013 Commonwealth Fund International Health Policy Survey in Eleven Countries.

Equity of financing





 World Health Report 2000: "health care [financing] is perfectly fair if the ratio of total health contribution to total non-food spending is identical for all households, independently of their income, their health status or their use of the health system."

Two concepts are important:

- Vertical equity: people with a greater ability to pay should pay more
- Horizontal equity: individuals with similar resources should contribute similarly to the health system

Vertical equity







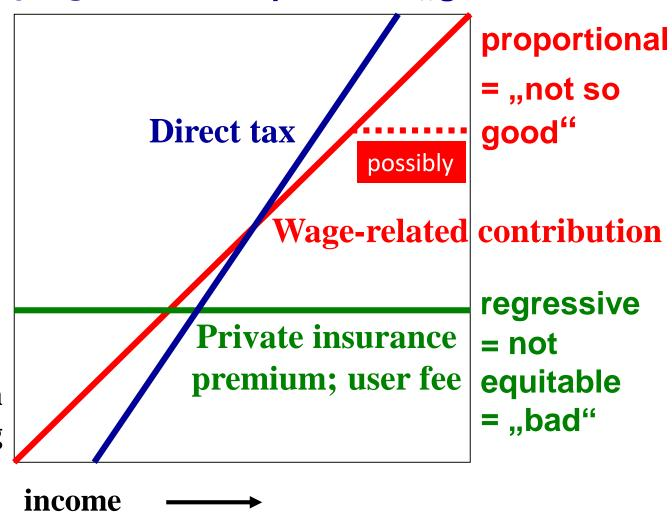
Progressive:

individuals with greater ability contribute a larger proportion of their income than do individuals with lower ability to pay

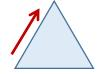
Regressive:

individuals with greater ability contribute a lower proportion of their income than individuals with lower ability to pay

progressive = equitable = "good"



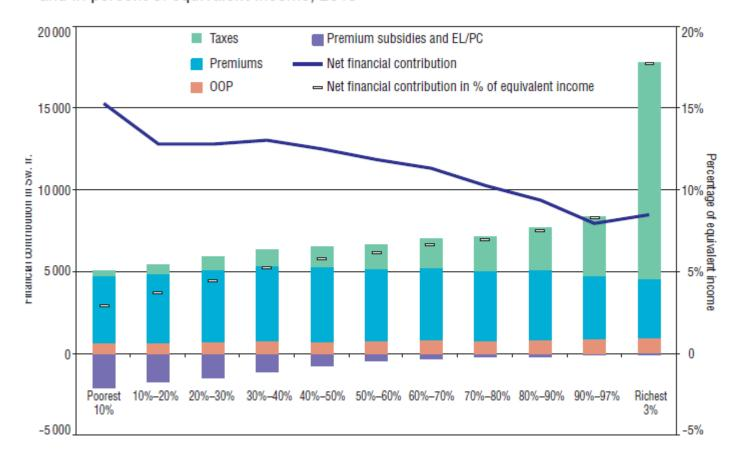
Equity in financing in Switzerland







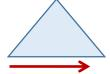
Financial contributions to health of different income groups by type of contribution and in percent of equivalent income, 2010



Source: Ecoplan, 2013, with modifications.

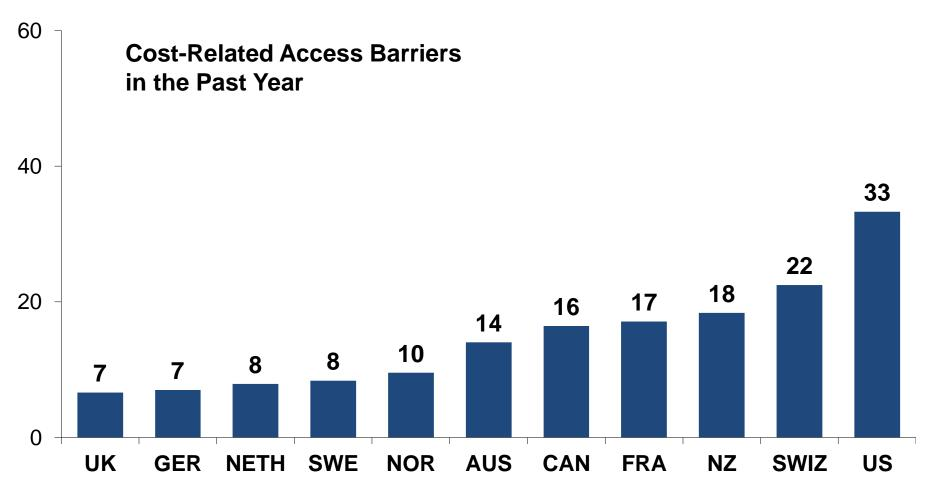


Inequities of access can be related to costs (and coverage → see above)









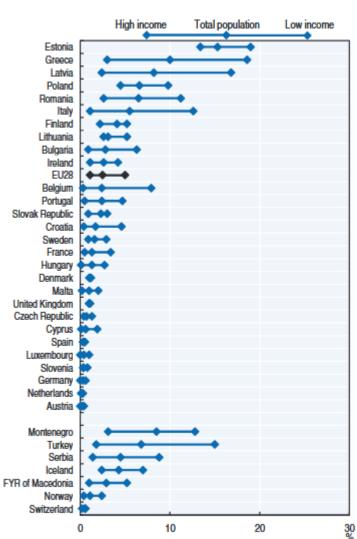
^{*}Had a medical problem but did not visit doctor; skipped medical test, treatment or follow up recommended by doctor; and/or did not fill prescription or skipped doses

Unmet need often depends on type of care

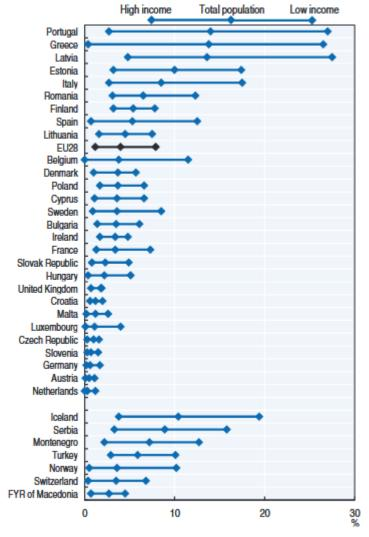


→ related to scope of coverage (see above)

Medical care



Dental care



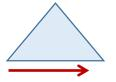
Source: Eurostat Database, based on EU-SILC.

StatLink **E= http://dx.doi.org/10.1787/888933836200

Source: Eurostat Database, based on EU-SILC.

StatLink | StatLink | http://dx.doi.org/10.1787/888933836219

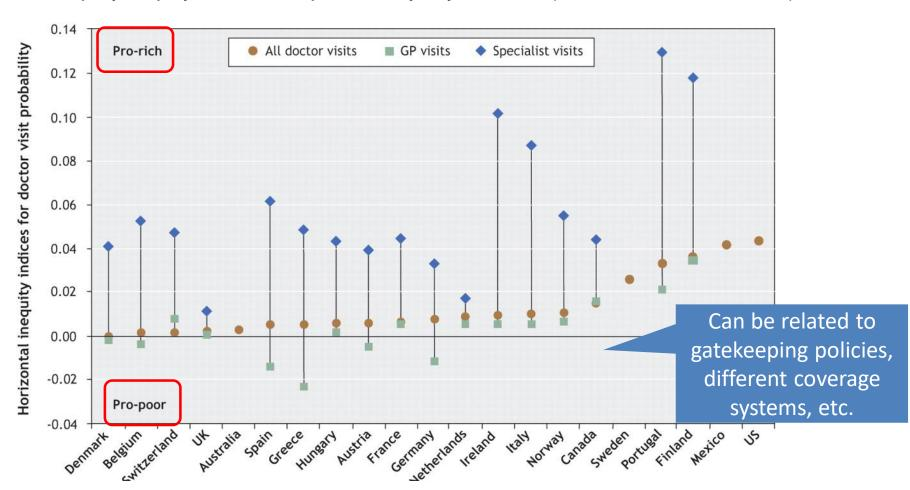
Equity of access: probability of seeing (different kinds of) physicians



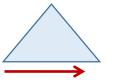




Inequity of physician visit probability by income (standardised for need)



Equity of access: unmet need

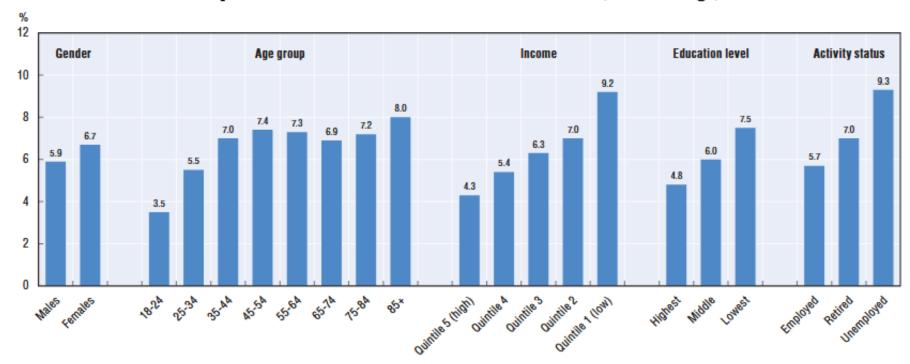






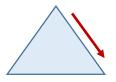
Inequities across multiple dimensions

3.12.3. Inequalities in unmet need for a medical examination, EU27 average, 2010



Source: Eurostat Statistics Database, based on EU-SILC.

The inverse care law (early 1970s) – still true today!?





• [Doctors] tend to gather where the climate is healthy... and where the patients can pay for their services.

(Ivan Illich)

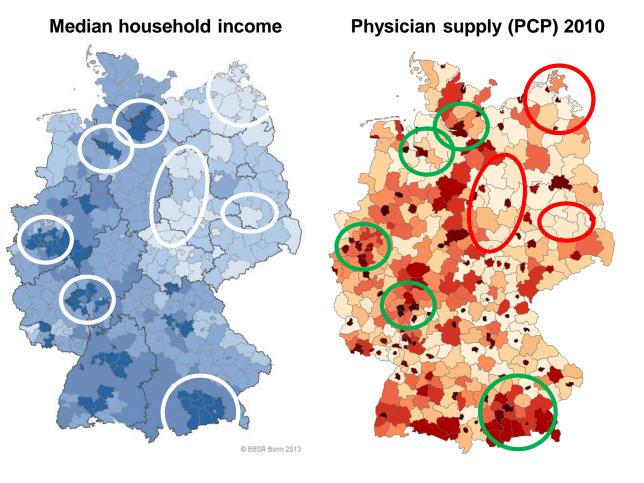
• [T]he availability of good medical care tends to vary inversely with the need for it in the population served.

(Julian Tudor Hart)

Germany as an example: Areas with higher/lower income → more/fewer physicians







Source: www.versorgungsatlas.de

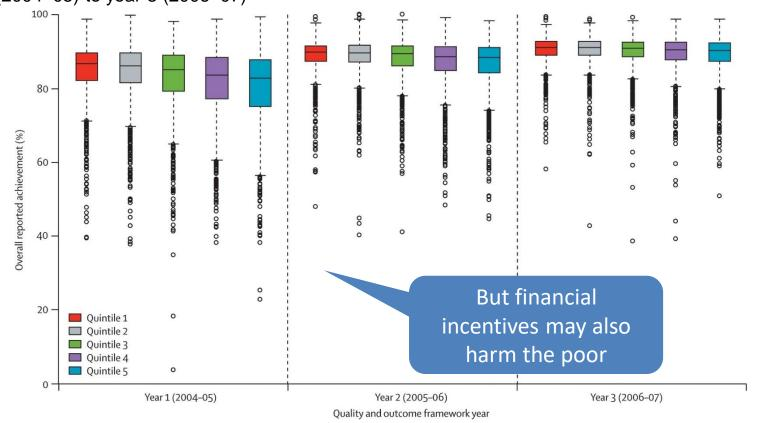
Financial incentives to improve quality can contribute to reduced inequalities





Quality improvements through "Quality and outcomes framework (QOF)" by deprivation, England 2004/05-2006/07

Figure 1. Distribution of scores for overall reported achievement by deprivation quintile for year 1 (2004–05) to year 3 (2006–07)



Source: Doran T et al. (2008) Effect of financial incentives on inequalities ... Lancet 372: 728-736

Conclusions



- Inequities in health systems are related to a range of system factors and policies (besides social determinants), including (amongst others):
 - 1. Coverage: how well is the population protected from the costs of ill health?
 - 2. Raising resources: Is the burden of health care financing equitably distributed across the population?
 - 3. Access: do people have equal access according to need?
- A range of policies is available to reduce inequities by:
 - 1. Improving coverage, e.g. insuring uninsured, reducing cost-sharing (and protecting the poor), increasing the benefits package
 - 2. Changing the financing system, e.g. by increasing the role of progressive taxes in financing health care
 - 3. Improving access, e.g. by assuring more equitable distribution of resources
- Finally, disaggregated data (by income and education) should be much more readily available and be included in research